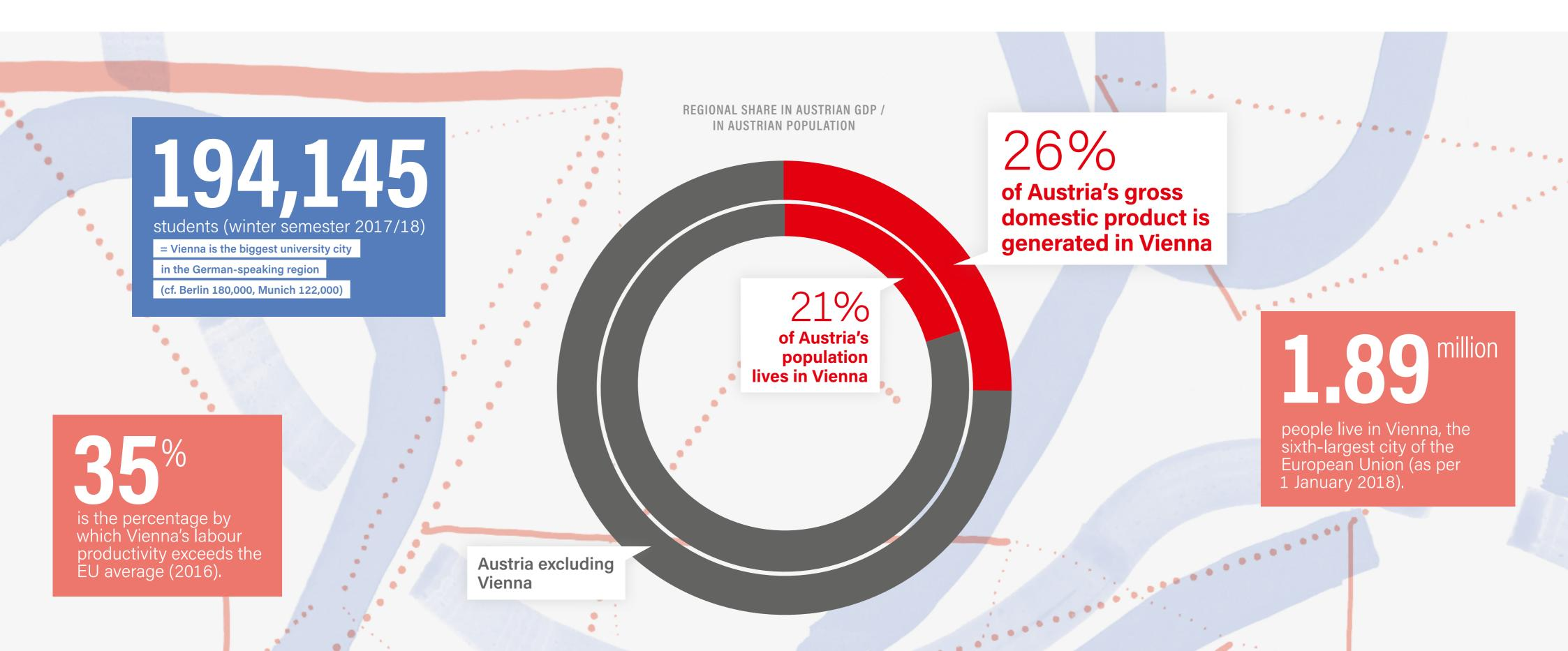
Vienna in Figures

Vienna as Business Location and Research Centre



Economic performance – Vienna and Austria, 2016 (Source: Statistics Austria)

9,098

new enterprises were set

up in Vienna in 2017.

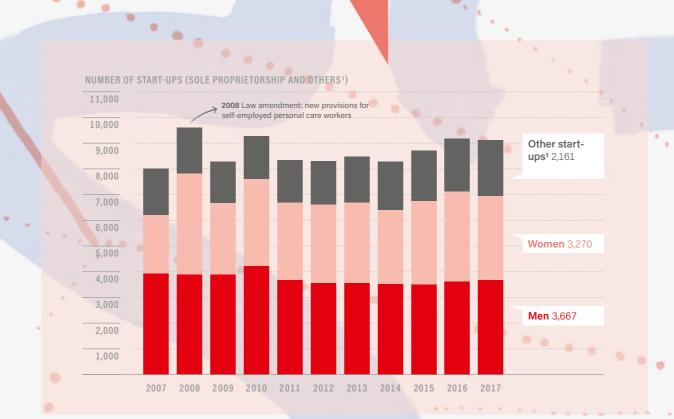
.

45,644 R&D personnel (headcount, 2015) = 36% of all R&D personnel in Austria

NUTS 2 REGION	SHARE IN TOTAL WORKFORCE (HEADCOUNT) IN %
1. Inner London – West (UK) ¹	11.109
2. Brabant wallon (BE)	5.50%
3. Wien (Vienna, AT)	5.42%
4. Hovedstaden (Copenhagen, DK)	5.33%
5. Praha (Prague, CZ)	5.32%
6. Braunschweig (DE)	4.91%
7. Steiermark (Styria, AT)	4.57%
8. Berkshire, Buckinghamshire & Oxfordshire (UK)	4.46%
9. Région de Bruxelles-Capitale (Brussels, BE)	4.45%
LO. Helsinki-Uusimaa (FI)	4.36%

Share of R&D personnel across the EU – Top 10 NUTS 2 regions of the EU, 2015 (Source: Eurostat)

¹ The NUTS 2 region "Inner London - West" only comprises some parts of London. The share of R&D workers was 2.38% in Greater London.



Start-ups – Vienna, 2007 to 2017 (Source: Austrian Economic Chamber)

1st place

nited liability companies, limited partnerships neral commercial partnerships, associatio tock companies, other legal forms of busines

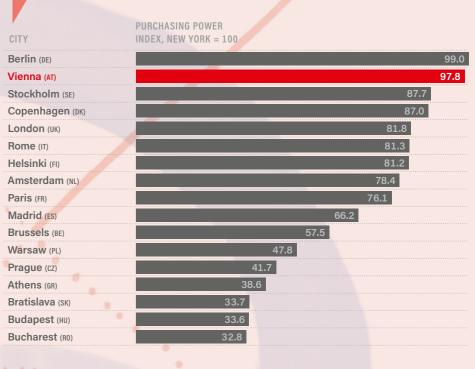
minutes is the average working time required in Vienna to be able to buy a Big Mac[®] (2018).

According to the Mercer Quality of Living Survey and The Economist, Vienna is the world's most liveable city (2018).



978% Vienna's working population disposes of a purchasing

power similar to that of citizens of New York and markedly surpasses that of most EU capital cities.



Purchasing power across the EU – Selected capital cities of the EU, 2018 (Source: UBS)



Media owner and publisher **Editorial team** Vienna City Administration Research, Technology and Municipal Department 23 -Innovation Section: Economic Affairs, Labour and Elisabeth Unger Statistics **Economic Affairs Section** Meiereistraße 7, Sektor B Alina Pohl 1020 Wien, Austria Communications Unit: Phone: +431400083059 Franz Trautinger post@ma23.wien.gv.at

Concept development,

design and typesetting University of Art and Design Linz, Visual Communication: Tina Frank, Katharina Mayrhofer, Hanna Priemetzhofer, **Clemens Schrammel**

Legal statement The data, tables, graphics, images, etc. contained herein are protected by copyright. Disclaimer: We assume no liability for the correctness, com pleteness and currency of the contents. Reprints permitted only with citation of source.



The brochures Research and Development 2018 and **Business Location 2018** are available online at www.statistik.wien.at



Economic Affairs, Labour 🛟 Statistics



Responsible for the contents: Klemens Himpele